

## M14 IHC HALFTRACK CONVERSION (17pdr. Gun Tractor/Personnel Carrier)

This set is designed for these Dragon US Halftrack kits:

M2/M2A1:

M3/M3A1:

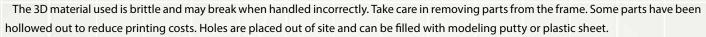




329

6332

## Working with 3D printed material:



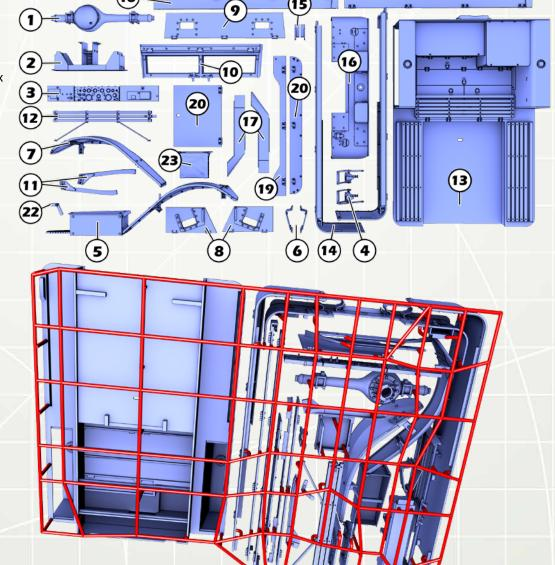
3D printing of this conversion set was done in a special resin bath. Due to this production method a wax residue can remain on the parts. Cleaning them is not difficult but necessary: Remove parts from the frame and clean them thoroughly using a soft brush and water and dishwashing fluid. It is also possible to use a ultrasonic cleaner with water. Redo cleaning process until water remains clear. A heavier cleaning can be done with white spirit or alcohol.

Use enamel based paint or something like thinned down Mr-surfacer (1000) for the first paint layer. This seals any 3D printing residue that might be left from the printing process. When left unpainted the 3D material may start to 'sweat' and cleaning must be redone.

Working with 3D printed material is simular to working with cast resin. Heated parts can be straightened (below 80°) and parts can be glued with superglue.

## Parts:

- 1 Front axle
- 2 Chassis extention
- 3 Dashboard
- 4 Headlights (2)
- 5 Right fender + battery box
- 6 Jerrycan bracket (2)
- 7 Left fender
- 8 Side armor plate (2)
- 9 Front armor plate
- 10 Front window
- 11 Front window bracket (2)
- 12 Middle bench
- 13 Main body
- 14 Side cargo area (2)
- 15 Side cargo bracket (2)
- 16 Rear bumper
- 17 Door frame (2)
- 18 Side cargo armor (2)
- 19 Rear cargo armor
- 20 Rear cargo armor
- 21 Rear door
- 22 Rear door handle
- 23 Seat cushion



To remove parts, please cut the red frame.

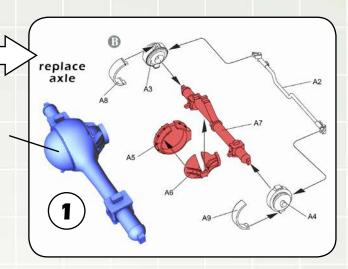








Throughout this instruction sheet some parts are colored red. They are parts from the Dragon kit that should not be used or cut off.

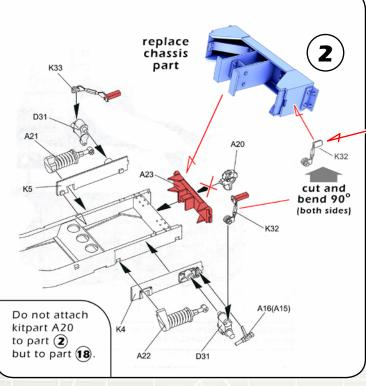



PARTS ARE FRAGILE, HANDLE WITH CARE



Kitpart A20 has to be rotated 90° when back door is opened.

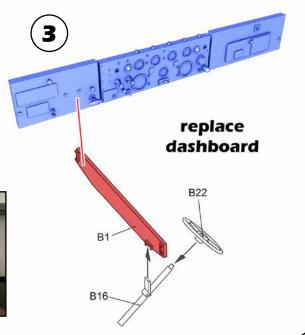


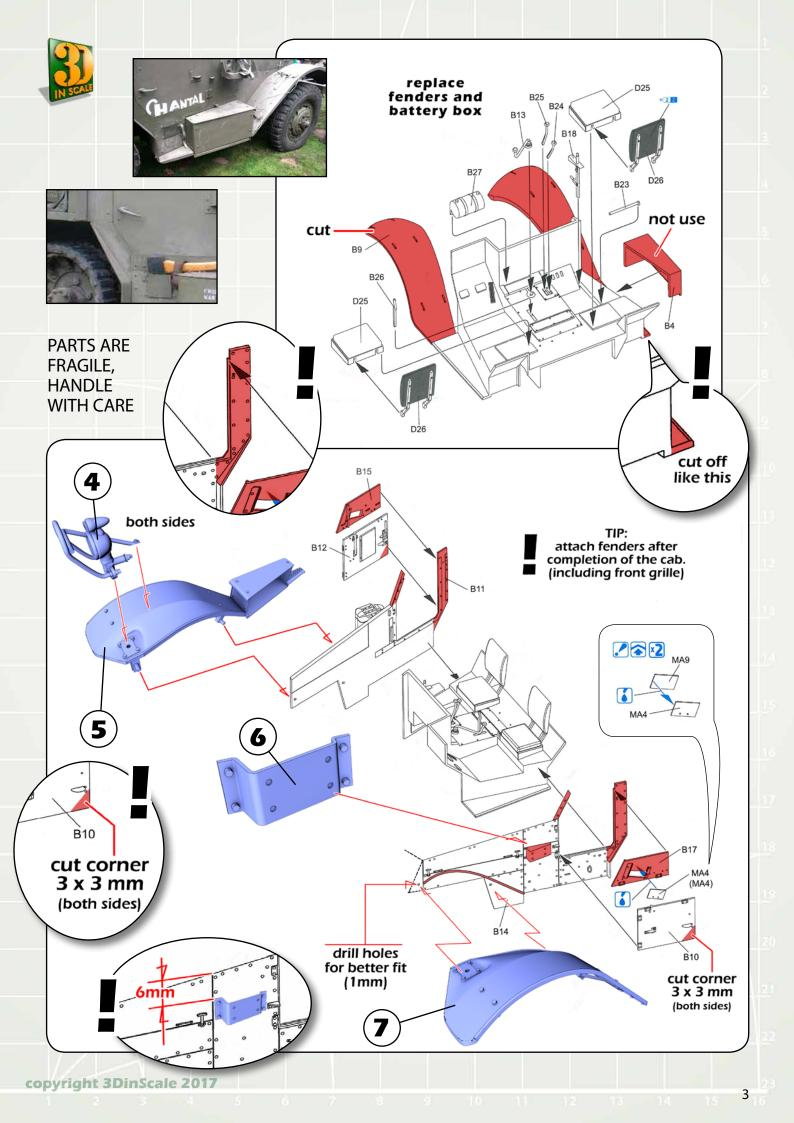


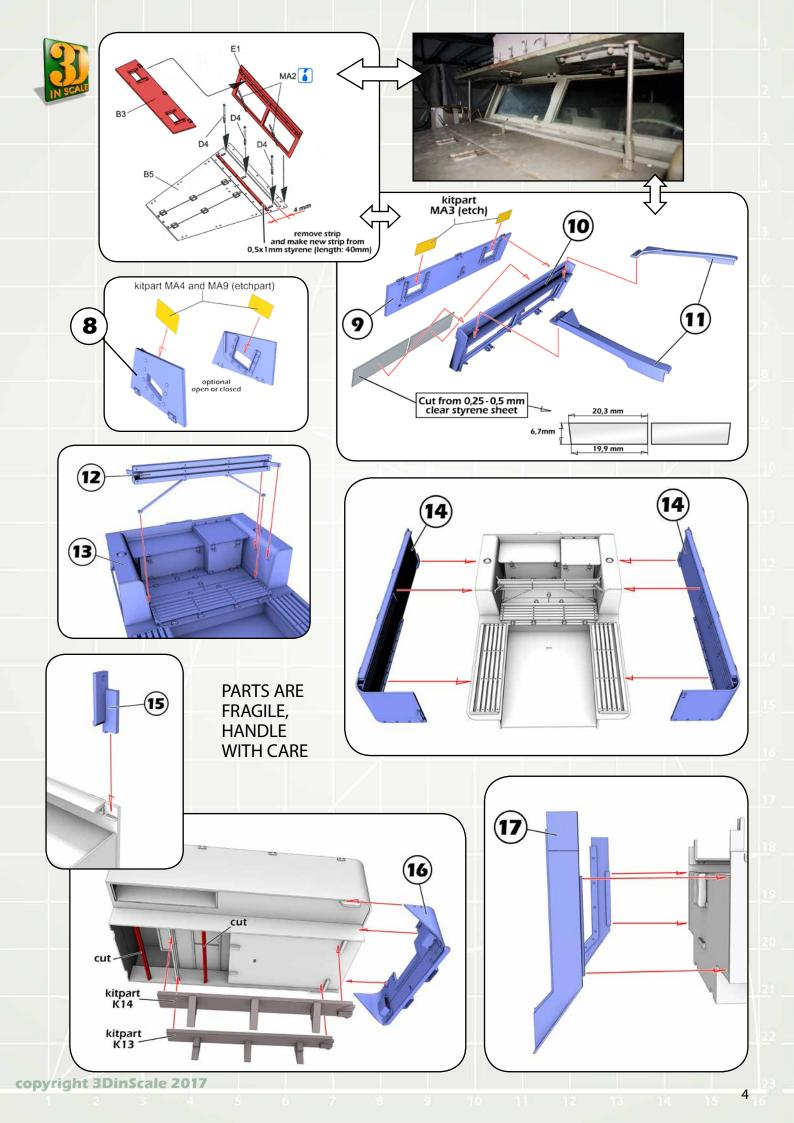






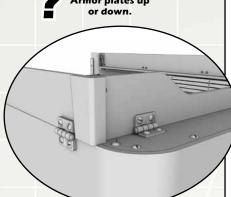


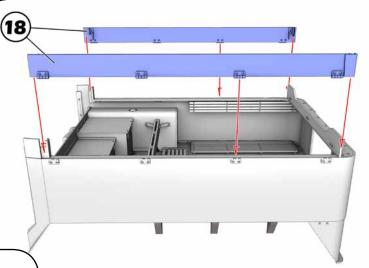


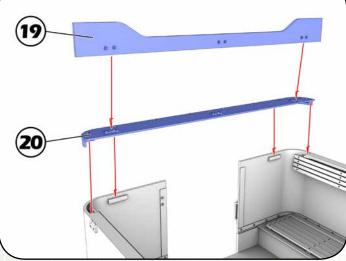




Optional: Armor plates up or down.







Optional: Armor plates up or down.

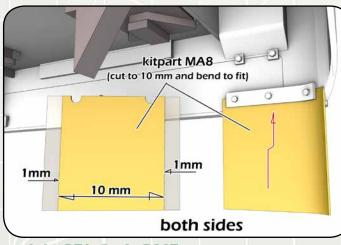
> PARTS ARE FRAGILE, HANDLE WITH CARE

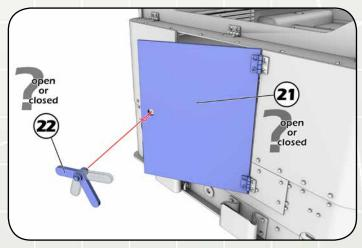


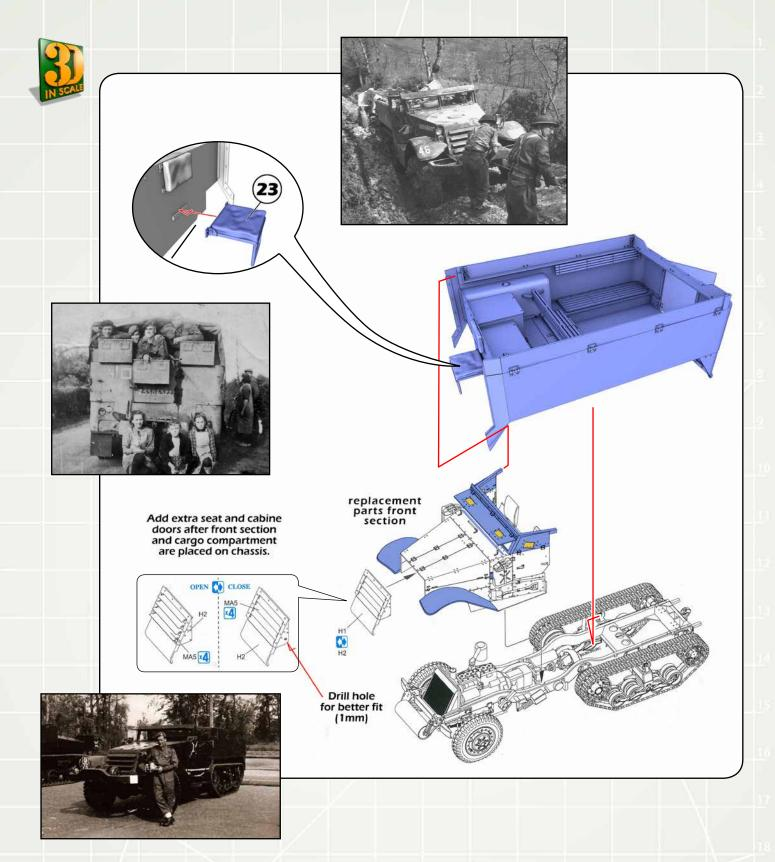
These holes were made to ease production. They can be filled with 0,5mm plasticcard 30 x 6 mm.

PARTS ARE FRAGILE, HANDLE WITH CARE









Check out the other conversion kits of the M5 family on www.3dinscale.com





